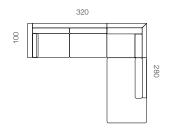
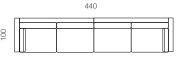


Sectional Configurations



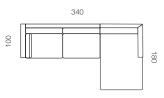
CONFIGURATION A

220CM SOFA 1 LEFT ARM, 2 BACKS / 2 SEATS + 100CM SQUARE CORNER + 180CM ARMLESS SOFA TERMINAL RIGHT, 1 BACK / 1 SEAT



CONFIGURATION B

220CM SOFA 1 LEFT ARM, 2 BACKS / 2 SEATS + 220CM SOFA 1 RIGHT ARM, 2 BACKS / 2 SEATS



CONFIGURATION C

220CM SOFA 1 LEFT ARM, 2 BACKS / 2 SEATS + 120CM CHAISE 1 RIGHT ARM



Gondola Sofa

A nod to West Coast American-Modern, with deep, low-slung frame and comfy sheltering arms. Reversible seats offer the support and resilience of memory foam.

Designed and made in Melbourne by a thirdgeneration maker, using traditional techniques.

- Frame is bench-made with solid hardwood rails that are kiln-dried and corner-blocked to prevent warping
- Seat deck fitted with Italian made webbing
- Reversible seat cushions have a core of high-resilient Australian made foam, laminated with memory foam on top and hottom
- Reversible back and arm pillows are pocketfilled with feather and fiber, and button tufted by hand
- The 320cm over-sized sofa is built in two pieces, for easy delivery and access through your home
- Wood block feet available in five finishes

